





CONTENTS

INTERIOR CONCEPTS	5	SINGLE STOREY FACADES	7
EXTERIOR CONCEPTS	7	ACREAGE FACADES	7
COOKING IN STYLE	9	LIFESTYLE SERIES	8
ELEGANT FINISHES	11	Ascot Cambridge 26 Series 2	3
ACREAGE RANGE Ballan 29 Series 2 Denmark Hampton 29 Hawkesbury Jamieson 33 Locksley 38 Longford 38 Rokewood 341 Series 1 Rokewood 31 Series 2 Townsend 36 Vista Display MK1 Vista Display MK2 Vista Display MK2 Vista Residential 309 Series 1 Vista Residential 33 Series 2 Vista Acreage 345 Series 1 Vista Acreage 34 Series 2	13 15 17 19 21 23 25 27 29 31 33 35 37 39 41 43 45	Cambridge 26 Series 2 Cove 28 Series 2 Entertainer 32 Series 2 Eureka 30 Series 2 Lakewood 33 Series 2 Madison Mantra 32 MBF Mantra 30 MBR Meridian 33 Monterey 35 Series 2 Seaton 28 Series 2 VRBAN RANGE Belmore 19CA Belmore 19RA Esperance 17 Series 2 Esperance 18 Series 2 Glenelg MK4 OPT 1 Glenelg MK4 OPT 2	10 10 10 10 10 11 11 11 11 11
MODERN LIVING	49	Glenelg 21 Series 2 Glenelg 23 Series 2	11 11
LUXURY BATHS	51	DOUBLE STOREY RANGE	11
STUNNING KITCHENS	53	Avignon Series 2 Bayside Series 2	12 12
OUTDOOR LIVING	55	Canterbury MBR Series 2 Chiltern Series 2	12 12
BEDROOM BLISS	57	Linear Series 2	12
DISPLAY HOMES Atrium Berkley Cove Series 1 Eden Garde Montana Series 1	59 61 63 65 67 69 71	Manhattan Series 2 Metropol Series 2 Sanctuary Series 2 Seattle MBR Series 2 Trentham	13 13 13 13

73

Cambridge 28A Series 1











INTERIOR CONCEPTS


We all want to live in an inspirational and distinctive space that reflects not only our personality, but our lifestyle. It is what ultimately turns a house into a home.

At your request, we will work closely with you throughout the various stages of your project to ensure that everything is tailored to your individual taste. Our experienced, professional interior designers have an exceptional eye for detail and will take you through all the options for the external and internal finishes and fittings in your home.

This truly is the ultimate finish for a home. From the complete package that includes window furnishings, decorating and accessorising the entire home, down to a more basic level that may simply include helping to match curtains, cushions and feature paint colors for one or two rooms, we provide a solution for any budget.













EXTERIOR CONCEPTS

We believe the way a home presents itself to the outside world is just as important as the internal design and livability. That's why we take the selection of external fixtures, cladding, tiles, windows, paint colours and render elements very seriously. You have the option to work hand in hand with our interior designers you are assured the external presence of your new home will superbly complement its interior.

And because Australians love outdoor living, our design concepts ensure the outdoor spaces and entertainment areas work seamlessly with your lifestyle. In addition, our alignment with industry leading suppliers, guarantees you have the latest concepts and products available to you as soon as they come to market.


















COOKING IN STYLE

As proof that it has been many years since kitchens have been simple preparation areas, we are proud to showcase a vast array of stunning kitchen designs. With the expansive use of marble or granite benchtops complemented by 2-pack full gloss cupboard doors, elite stainless steel appliances and designer tapware, your kitchen can look like it's taken straight from the pages of the latest interior design magazines. Of course, looks shouldn't get in the way of functionality. Our stylish kitchens are cleverly designed to maximise workability and livability.







ELEGANT FINISHES

This is truly what makes a house a home. The attention to detail seen in a beautifully realised interior design is what differentiates the extraordinary from the ordinary. From finding the perfect light fitting, door furniture or accent piece, to creating a colour palette that suits your existing favourite furnishings, our team can help you create the warmth and sophistication you'll love coming home to every day.

It's the finishing touches that are just as important in creating your dream home.















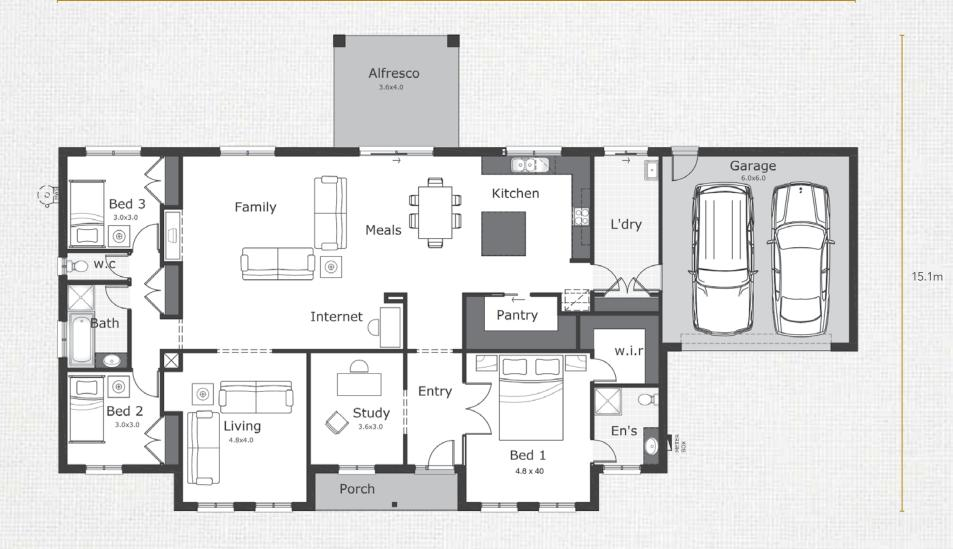
ACREAGE RANGE

We have been designing and building homes on larger, acreage blocks for many years. In this time we have developed a level of expertise that means we know what will work and what won't when considering 'rural' or semi-rural living. Designed with space in mind, these spectacular, family homes feature sweeping verandahs, multiple living areas, large kitchens, big bedrooms and plenty of storage to meet the needs of growing families. Choose from many different floor plans, size options and facade treatments



* All images are indicative and are for illustrative purposes only. Images may include upgrade items above standard base specification. Images may also include features not supplied by us, including without limitation furniture, landscaping, water features and swimming pools. Please note these floor plans are not to scale.

25.5m



Also Available: Ballan 25 Series 2 Exterior Length 25.5m **Exterior Width** 15.1m House Area Total 271.7sqm Squares 29.2sq









BALLAN 29 SERIES 2



25.6m



25.6m Exterior Length Exterior Width 13.1m House Area Total 212.5sqm Squares 22.8sq







DENMARK





23.8m

Also Available: Hampton 24

23.8m Exterior Length **Exterior Width** 12.3m House Area Total 272.4sqm Squares 29.3sq










HAMPTON 29



28.2m



28.2m Exterior Length Exterior Width 12.5m 232.2sqm House Area Total 24.9 sq Squares







HAWKESBURY



27.9m



Also Available: Jamieson 29 Jamieson 33 4 Bedroom Option

27.9m Exterior Length Exterior Width 14.8m 304.7sqm House Area Total Squares 32.8sq









JAMIESON 33





27.4m

Also Available: Locksley 35

27.4m Exterior Length Exterior Width 16.2m 354.9sqm House Area Total 38.2sq Squares












LOCKSLEY 38





16.2m

Also Available: Longford 32

Exterior Length 31.2m **Exterior Width** 16.2m House Area Total 348.0sqm Squares 37.4 sq









LONGFORD 38



36.7m



Also Available: Rokewood 220 Series 1 Rokewood 267 Series 1 **Exterior Length** 36.7m **Exterior Width** 15.3m House Area Total 391.8sqm Squares 42.1sq





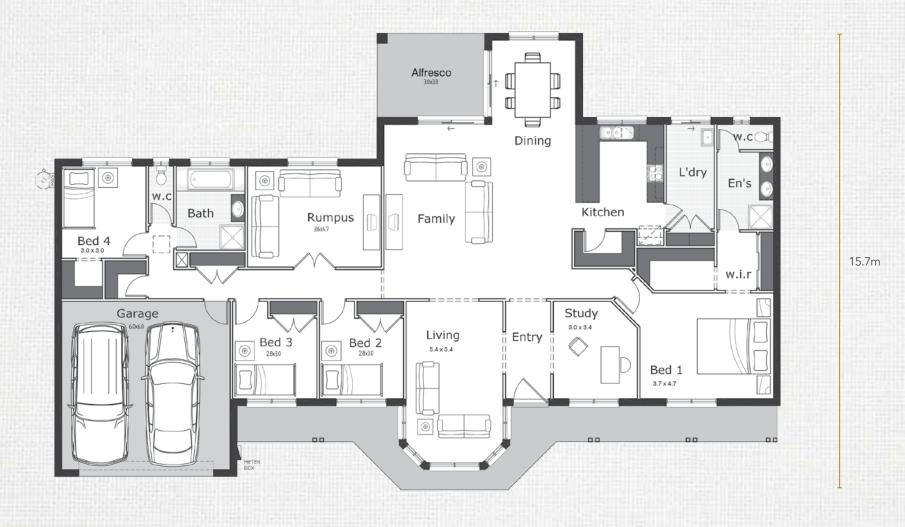




ROKEWOOD 341 SERIES 1



25.8m



Also Available: Rokewood 26 Series 2 Rokewood 29 Series 2 Exterior Length 25.8m **Exterior Width** 15.7m House Area Total 321.6sqm Squares 34.6sq





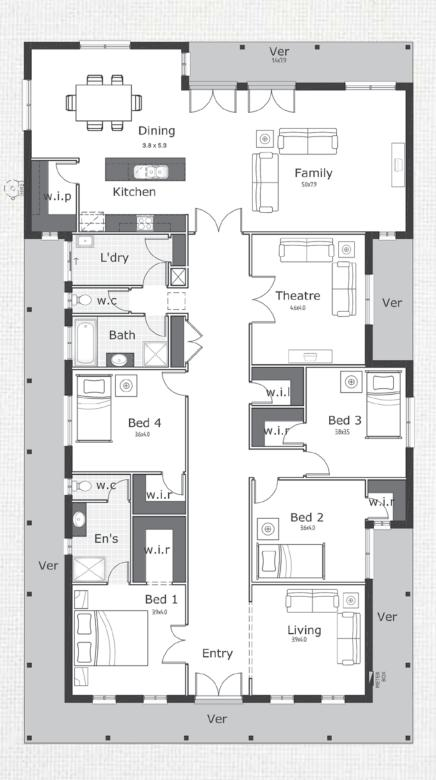






ROKEWOOD 31 SERIES 2





24.7m

Also Available: Townsend 30

Exterior Length 24.7m **Exterior Width** 13.7m House Area Total 338.3sqm Squares 36.4sq










TOWNSEND 36



37.2m



Exterior Length 37.2m Exterior Width 13.6m House Area Total 415.1sqm 44.6sq Squares





VISTA DISPLAY MK1



35.0m



35.0m Exterior Length Exterior Width 17.1m 405.29sqm House Area Total Squares 43.6sq







VISTA DISPLAY MK2



35.0m



35.0m Exterior Length Exterior Width 16.3m 423.6sqm House Area Total Squares 45.6sq





VISTA DISPLAY MK3 SERIES 2



27.7m



27.7m Exterior Length Exterior Width 14.5m 347.5sqm House Area Total Squares 37.4sq









VISTA RESIDENTIAL 309 SERIES 1



25.9m



Also Available: Vista Residential 29 Series 2

25.9m Exterior Length **Exterior Width** 14.3m 310.5sqm House Area Total Squares 33.4sq









VISTA RESIDENTIAL 33 SERIES 2



31.6m



Also Available: Vista Acreage 315 Series 1

31.6m **Exterior Length Exterior Width** 12.4m 345sqm House Area Total Squares 37.1sq









VISTA ACREAGE 345 SERIES 1



29.9m



Also Available: Vista Acreage 26 Series 2 Vista Acreage 32 Series 2

29.9m **Exterior Length Exterior Width** 14.8m 323.8sqm House Area Total Squares 34.8sq









VISTA ACREAGE 34 SERIES 2





MODERN LIVING

Modern living is all about sleek lines, contemporary styling, textured surfaces and coloured fabrics – enhanced by clean white walls. It's also about wide expanses of glass that allow light to bathe interior rooms. Our designers bring all these elements together in amazing spaces that enhance today's modern lifestyle - rooms for growing families that invite multiple uses where you can all interact, entertain and manage the busy flow of day-to-day living. At the end of the day, we know that it's the finishing touches that are just as important in creating your dream home.











LUXURY BATHS

Today's bathrooms are more like sanctuaries – places to escape to and relax in. Our bathroom or ensuite designs are just that and more. These generous sized rooms are all fully equipped with modern vanity units, ceramic basin and toilet suites, and the latest in stylish tapware. From classical period décor through to today's modern straight lines, we are proud to showcase our beautiful bathroom designs in any of our display homes.













STUNNING KITCHENS

Our modern lifestyle has made the kitchen the heart and soul of the home - no longer just a functional room. As such, we recognise that kitchens must be aesthetically stunning, innovative and clever in their design. Every kitchen design combines inspirational design with practicality; boasting ample storage space, options to drawer or doors configuration, modern stone or laminate tops and today's leading brand stainless steel appliances.













OUTDOOR LIVING

Alfresco dining, loggias, outdoor living rooms, and pergolas are all expressions of Australians love for entertaining outdoors. Our designers have developed stunning areas that truly link the indoors to the outdoors enabling you to expand the useable space of your home. With designs that incorporate outdoor fireplaces, outdoor kitchens, dining areas and even outdoor home theatres, entertaining in the fresh air has never looked better. And now with the availability of portable gas heating and built-in electric heat strips, the "outdoor room" can be enjoyed all year round.















BEDROOM BLISS

With today's busy and frenetic lifestyles, our bedrooms have become important spaces to be able to retreat to, relax in and regenerate. No longer just rooms to sleep in, today's bedrooms are cosy sanctuaries where comfort and quiet reign. Our designers ensure bedrooms have plenty of space to move, wonderful natural light, lots and lots of storage and, if necessary integrated study areas for children.







DISPLAY HOMES

Our reputation for quality and innovation stems from a commitment to embracing change, daring to be different and leading the way in new, ground breaking advancements. This is why when you visit any of our display home you'll find quality innovations and great design ideas throughout every home. Ultimately, what this means for you and your family is that you'll continue to be excited to arrive home to your new haven for years to come.





24.5m

Exterior Length 24.5m Exterior Width 15.2m House Area Total 295sqm Squares 31.8sq









ATRIUM





27.5m

Exterior Length 27.5m Exterior Width 14.2m House Area Total 317.7sqm Squares 34.2sq



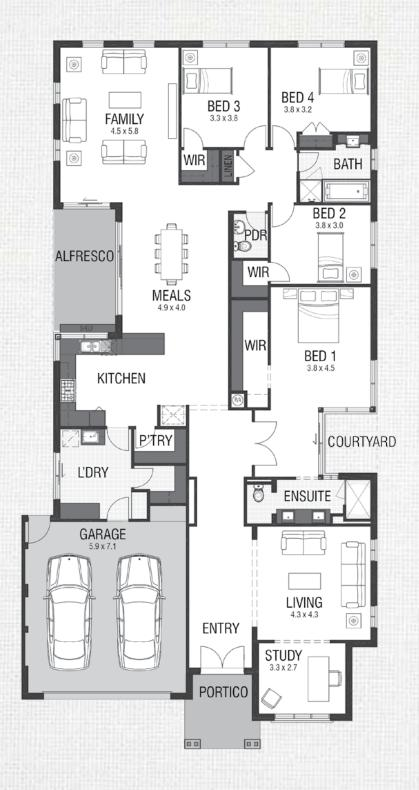






BERKLEY





25.7m

Exterior Length 25.7m Exterior Width 13.4m House Area Total 316.9sqm Squares 34.1sq







COVE SERIES 1





23.7m

Exterior Length 23.7m Exterior Width 15.8m House Area Total 334.3sqm Squares 35.9sq



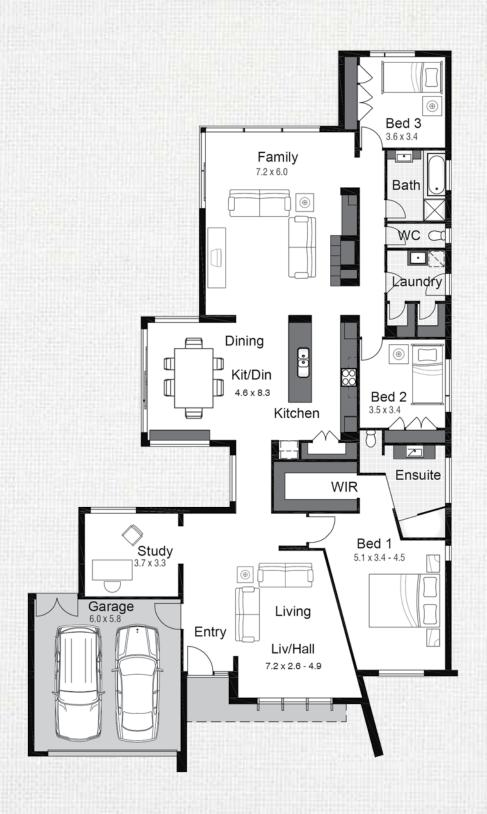






EDEN





28.4m

Exterior Length 28.4m Exterior Width 16.7m House Area Total 304.2sqm Squares 32.7sq



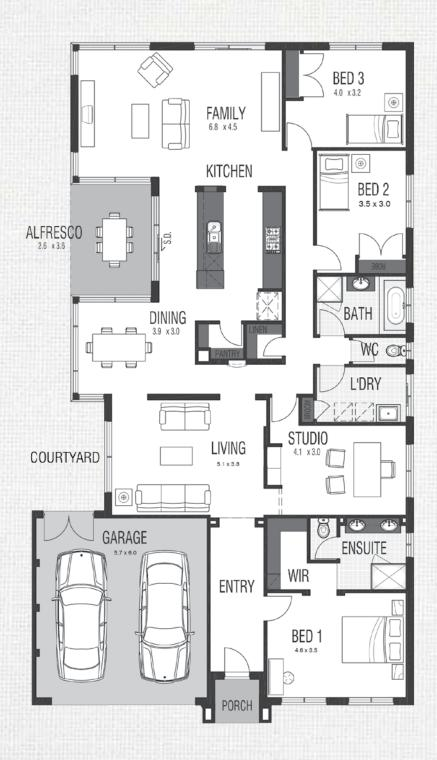
3





GARDE





23.1m

Exterior Length 23.1m Exterior Width 12.7m House Area Total 257.3sqm Squares 27.7sq




3





MONTANA SERIES 1





22.9m

Also Available: Cambridge 22 Series 2 Cambridge 29 Series 2 Cambridge Series 1

22.9m Exterior Length **Exterior Width** 14.2m House Area Total 258.7sqm Squares 27.8sq







CAMBRIDGE 28A SERIES 1







EUREKA MODERN FACADE



SINGLE STOREY FACADES

By specifying a different façade on your designed home, you can transform it and give it a whole new look. Our variety of façades available for single storey homes range from the traditional to the coastal and from the ultra modern to the retro.





















LOCKSLEY COLONIAL FACADE



ACREAGE FACADES

As specialists in acreage home designs, we are proud to also offer a range of façade choices specifically designed to help you individualise your large acreage style home. With options that include Traditional, Colonial, Homestead and Federation you're sure to find a style to suit your individual taste and budget.






















LIFESTYLE SERIES

0 0 0

We have released a range of Lifestyle Homes with your family's growing needs in mind. Recognising that the fast-paced, ever changing environment we live in means relaxation is sought after more than ever before, these cleverly designed and wonderfully family friendly, functional homes feature generous sized bedrooms, multiple living areas and an outdoor alfresco area – all designed to help you unwind from the day-to-day stresses of life.



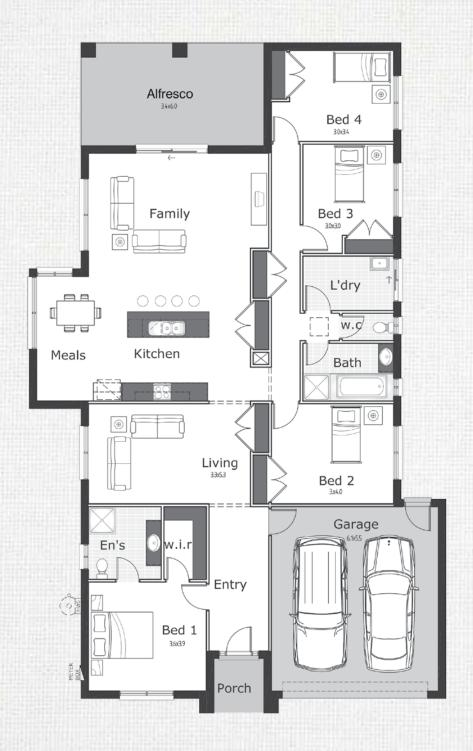


Exterior Length 22.5m
Exterior Width 18.4m
House Area Total 315.2sqm
Squares 33.9sq



ASCOT





22.1m

Also Available: Cambridge 22 Series 2 Cambridge 29 Series 2 Cambridge Series 1

Exterior Length 13.7m Exterior Width 22.1m House Area Total 247.9sqm Squares 26.6sq



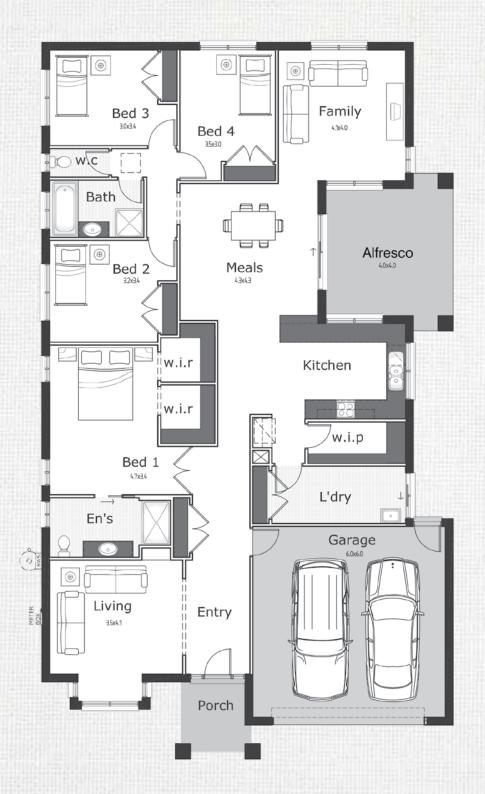






CAMBRIDGE 26 SERIES 2





22.4m

Also Available: Cove 27 Series 2 Exterior Length 22.4m **Exterior Width** 12.9m House Area Total 263.3sqm Squares 28.3sq




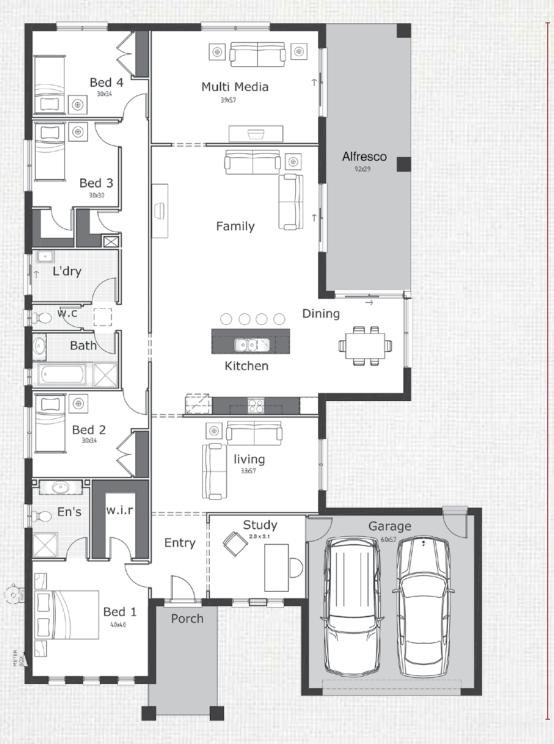






COVE 28 SERIES 2





23.2m

Also Available: **Entertainer 25 Series 2 Entertainer 28 Series 2 Entertainer Series 1**

Exterior Length 23.2m Exterior Width 15.8m House Area Total 301.7sqm Squares 32.4sq




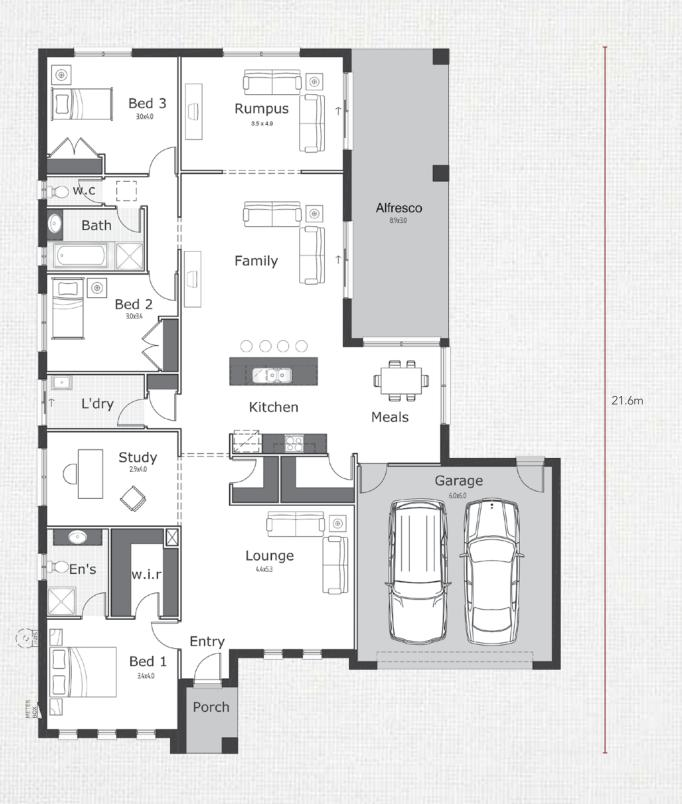






ENTERTAINER 32 SERIES 2





Also Available: Eureka 25 Series 2 Eureka 27 Series 2 **Eureka Series 1**

Exterior Length 21.6m **Exterior Width** 16m House Area Total 275sqm Squares 29.6sq




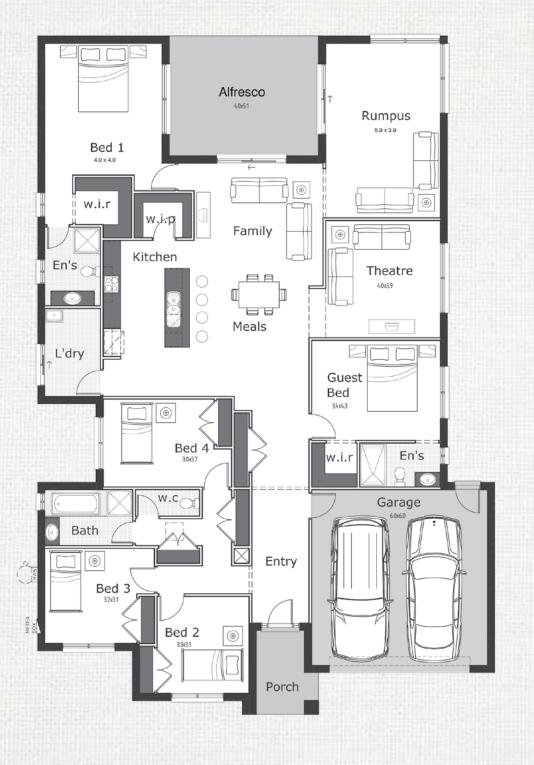






EUREKA 30 SERIES 2





23.1m

Also Available: Lakewood 26 Series 2 Lakewood 30 Series 2 Exterior Length 23.1m **Exterior Width** 15.5m House Area Total 313sqm Squares 33.7sq









LAKEWOOD 33 SERIES 2





Exterior Length 24.2m
Exterior Width 16.2m
House Area Total 300.4sqm
Squares 32.3sq







2

MADISON





Also Available: Mantra MBF 29 MBF: Main Bedroom Front Exterior Length 22.1m Exterior Width 15.7m House Area Total 300.9sqm Squares 32.3sq









MANTRA 32 MBF

22.1m





19.7m

Also Available: Mantra MBR 27 MBR: Main Bedroom Rear Exterior Length 19.7m Exterior Width 15.7m House Area Total 279.1sqm Squares 30sq









MANTRA 30 MBR





25.1m

Also Available: Meridian 28

Exterior Length 25.1m Exterior Width 15m House Area Total 311.7sqm Squares 33.5sq









MERIDIAN 33





26.3m


Also Available: Monterey 28 Series 2 Monterey 30 Series 2 Exterior Length 26.3m **Exterior Width** 14.6m House Area Total 320sqm Squares 34.4sq

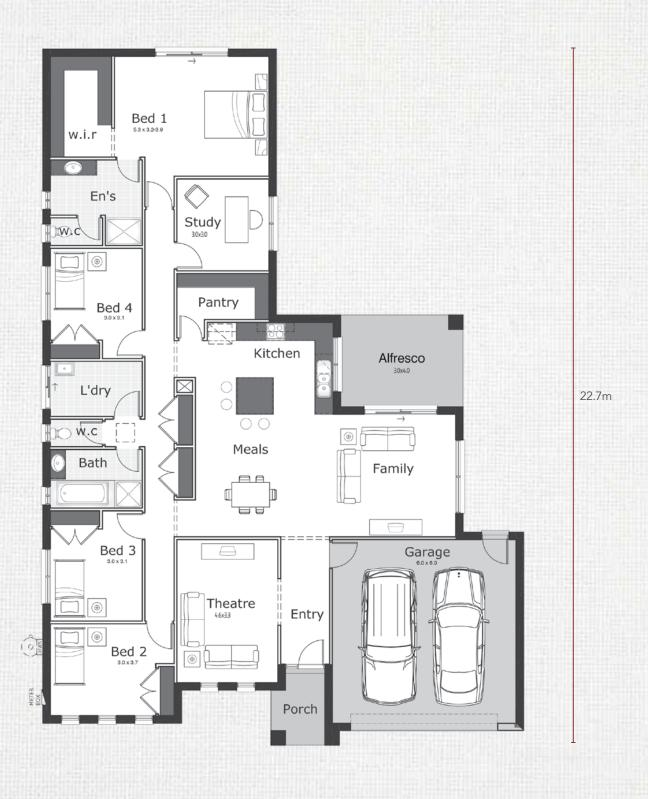






MONTEREY 35 SERIES 2





Also Available: Seaton 26 Series 2 Seaton 28 Series 2 Retreat to Bedroom1 Exterior Length 22.7m **Exterior Width** 15.6m House Area Total 267.2sqm Squares 28.7sq









SEATON 28 SERIES 2



URBAN RANGE

As Australia's population swells, our way of living is changing as well. The traditional quarter acre block is now a rarity. Reflecting a growing demand for homes suitable for smaller lot sizes, we have developed a range of Urban Homes suitable to fit on land size widths of 8 metres, 10 metres, 12.5 metres and 14 metres. Thanks to our innovation and clever design, all our Urban Series homes boast 3 bedrooms, 2 bathrooms, generous living areas and a state-of-the-art kitchen. The Urban Series may be small in size, but they're all big on features.



23.8m

BELMORE 19CA





Exterior Length 23.8m Exterior Width 8.8m House Area Total 182.1sqm Squares 19.6sq

* Please note floor plans are not to scale.



23.8m

Exterior Length 23.8m Exterior Width 8.8m House Area Total 182.1sqm Squares 19.6sq



BELMORE 19RA



19.9m

ESPERANCE 17 SERIES 2

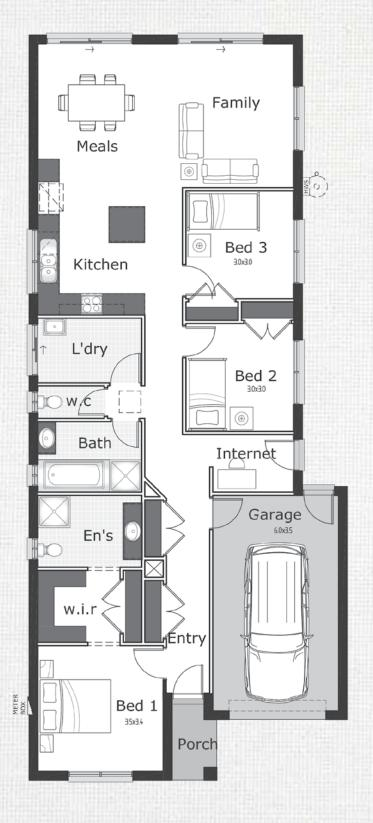






Exterior Length 19.9m Exterior Width 8.8m House Area Total 155.4sqm Squares 16.7sq

^{*} Please note floor plans are not to scale.



20.7m

Also Available: **Esperance 16 Series 2**

* Please note floor plans are not to scale.

Exterior Length 20.2m Exterior Width 8.8m House Area Total 161.5sqm Squares 17.3sq





ESPERANCE 18 SERIES 2



9.4m

GLENELG MK4 OPT 1





Exterior Length 23m Exterior Width 9.4m House Area Total 201sqm Squares 21.6sq

* Please note floor plans are not to scale.



9.4m

Exterior Length 23m Exterior Width 9.4m House Area Total 217.2sqm Squares 23.3sq







GLENELG MK4 OPT 2



GLENELG 21 SERIES 2



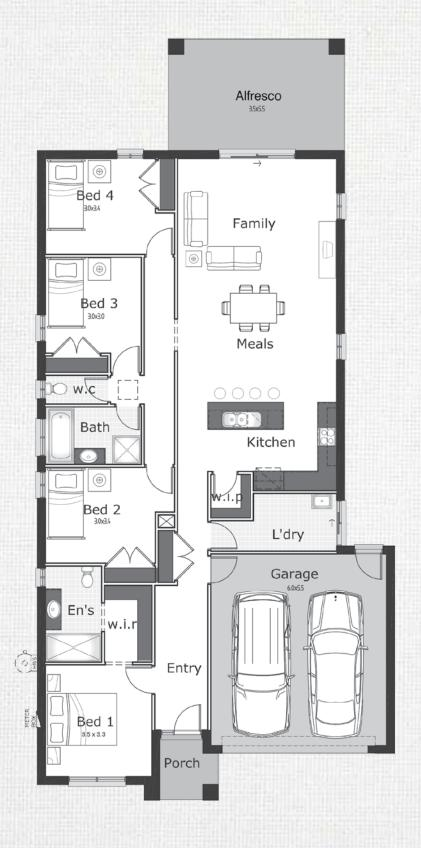




20.3m Exterior Length Exterior Width 11.1m House Area Total 197.3sqm Squares 21.2sq

20.3m

^{*} Please note floor plans are not to scale.



23.8m

23.8m Exterior Length Exterior Width 11.1m House Area Total 216.6sqm Squares 23.3sq







GLENELG 23 SERIES 2

^{*} Please note floor plans are not to scale.



DOUBLE STOREY

We are proud to offer a wide range of impressive contemporary and classical double storey home designs for growing families. With an emphasis on creating expansive living spaces and zoned range of double storey designs make a statement of luxury and unwavering eye for detail.







FIRST FLOOR

Exterior Length 22m
Exterior Width 13.3m
House Area Total 427.7sqm
Squares 46sq



4



2

AVIGNON SERIES 2

22m





WIR BED 2 3.3 x 4.3 MPR 5.5 x 4.3 BATH BED 3 4.2 x 3.0 **(** BED 4

GROUND FLOOR FIRST FLOOR

Exterior Length 24.4m
Exterior Width 12.8m
House Area Total 353.3sqm
Squares 38sq



4



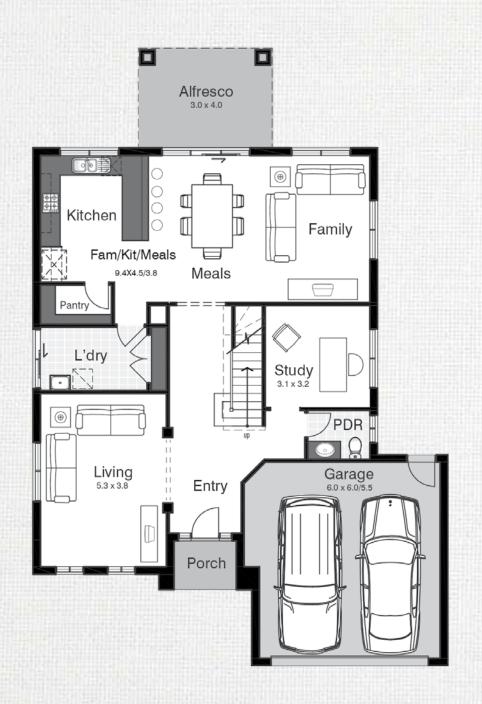


2

BAYSIDE SERIES 2

24.4m







FIRST FLOOR

Exterior Length 18.8m **Exterior Width** 12.7m House Area Total 305.3sqm Squares 32.8sq







CANTERBURY MBR SERIES 2







FIRST FLOOR

Exterior Length 20.4m
Exterior Width 12.9m
House Area Total 378.5sqm
Squares 40.7sq



4



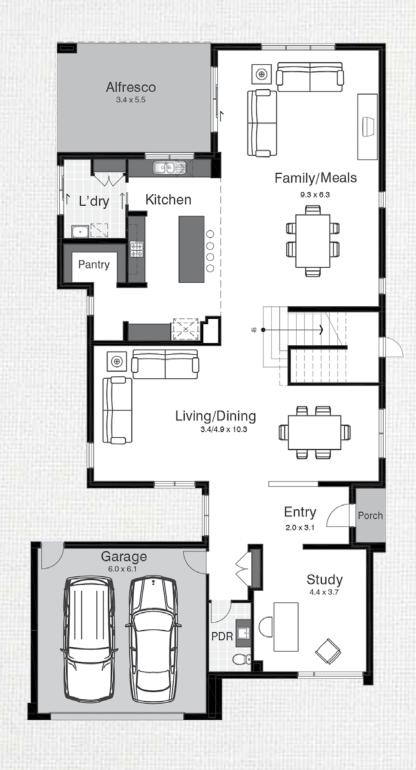


2

CHILTERN

20.4m





Bed 1 Ens WIR **(a)** Bed 2 3.4 x 3.6 Mpr 3.4 x 6.6 **(** Bed 3 4.0 x 3.6 Ö WC Bed 4 Bath

12.9m

GROUND FLOOR

FIRST FLOOR

Exterior Length 24.5m **Exterior Width** 12.9m House Area Total 469.2sqm Squares 50.5sq





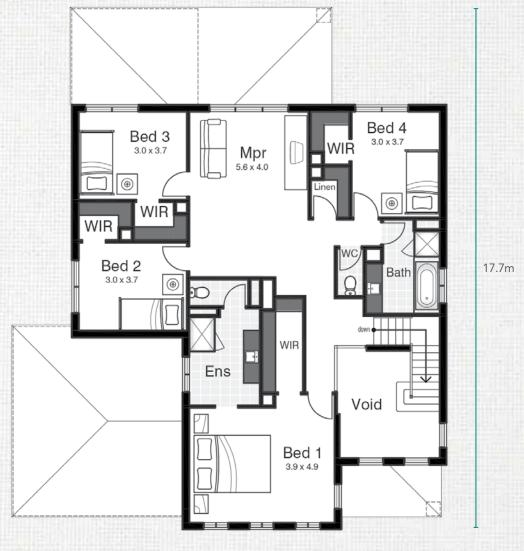




LINEAR SERIES 2







FIRST FLOOR

Exterior Length 17.7m **Exterior Width** 14.7m House Area Total 376.3sqm Squares 40.5sq







MANHATTAN SERIES 2





WIR Bed 1 5.5 x 4.0 Ens Mpr 4.7 x 4.2 Bed 2 4.1 x 3.8 Bath (D) **(** Bed 4 3.9 x 4.1 (4) Bed 3 WIR 3.9 x 4.1 WIR

GROUND FLOOR

FIRST FLOOR

Exterior Length 24.0m
Exterior Width 13.2m
House Area Total 445.2sqm
Squares 47.9sq



4



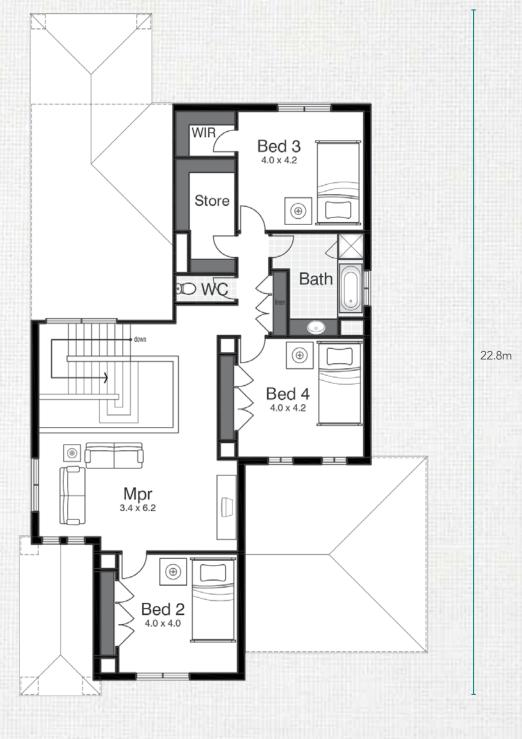
2

METROPOL SERIES 2

24.0m







FIRST FLOOR

22.8m **Exterior Length Exterior Width** 13.6m House Area Total 379.3sqm Squares 40.8sq







SANCTUARY SERIES 2



16.3m





GROUND FLOOR

FIRST FLOOR

3

Also Available: **Seattle Series 2 MBF** **Exterior Length** 16.6m **Exterior Width** 16.3m House Area Total 305.3sqm Squares 32.8sq










SEATTLE SERIES 2 MBR







FIRST FLOOR

Exterior Length 21.4m
Exterior Width 12.1m
House Area Total 389.9sqm
Squares 41.9sq







2

TRENTHAM

21.4m

